

Loudspeaker Connectors



Content	Page
speakON SPX Series 2, 4 Pole Cable Connector	74
speakON FC Series, 2, 4 and 8 Pole Cable Connec	tor 76
speakON Adapter	77
speakON Chassis Connector	78
speakON Combo	79
speakON STX Series Cable Connector	80
speakON STX Series Chassis Connector	81
Technical Data	82
Ordering Information Cable Connectors	83
Accessories Cable Connector	83
Ordering Information Chassis Connectors	84
Accessories Chassis Connectors	85
Wiring	86

NEUTRIK®, crystalCON®, etherCON®, maxCON®, miniCON®, nanoCON®, neutriCON®, opticalCON®, powerCON®, Profi®, rearTWIST®, silentPLUG®, speakON®, DIWA®, XIRIUM®, are registered trademarks of Neutrik AG.

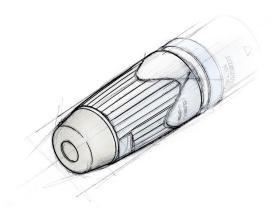
speakON

Introduction

The Neutrik speakON® Series, known in the professional audio industry as "The loudspeaker connector" has become the state of the art in speaker and amplifier connectivity. Introduced in 1987 speakON was invented by Neutrik as a result of customer demand for a reliable speaker connection. The pro audio market quickly realized the advantages of this completely new connection system.

The design is optimized for loudspeaker applications with an outstanding cost-performance ratio. As market leader for speaker connections we are proud to offer an all-encompassing product line for the specific needs of today's market. Recent designs such as the STX series and the speakON Combo offer solutions for nearly every speaker application.

Integrated Design



One of Neutrik's goals is to create products that are easily distinguished from other manufacturers. We have successfully achieved this in our engineering efforts as well as the patent and trademark protection granted for our unique products. To further establish a clear difference between Neutrik and our competitor's products we give our customer the means to easily identify original Neutrik products. Therefore all of our new products such as the SPX and the STX series are designed according to the protected integrated design. (EU-Pat.: DM/057 379, US-Pat. Pending, CHINA-Pat.: 02305192.2 / 193.0/194.9 / 195.7)



Features & Benefits

Today's speakON series is a result of a continuous product improvement process. The principal idea has been kept and optimized with material and design modifications over the years.

A traditional speakON stands for:

- Reliable and robust, easy and fast to assemble
- 2, 4 and 8 pole cable and chassis connectors in various versions
- Optimal "Quick Lock" system for speaker applications
- Neutrik proven and unique chuck type cable strain relief
- Outstanding cost-performance ratio
- De facto standard
- Meets all worldwide safety requirements (IEC, UL, ...)

Beyond that, the latest designs as the SPX and STX series offer:

- Up to 50 A current rating
- Only 3 parts with 1 piece strain relief design for even easier assembly
- Convertable right-angle version
- Weatherproof and extremely robust







Chuck type strain relief



Right angle conversion





NL2FX



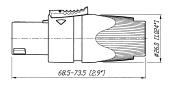
speakON° SPX Series 2 & 4 Pole Cable Connector

NL4FX

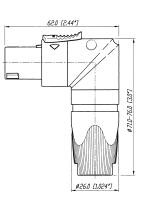


- Current rating 40 A rms continuous
- Up to 50 A audio signal, duty cycle 50%
- Only 3 parts, easy to assemble
- High impact materials long-lasting and reliable
- Easy and extremely precise locking system "Quick Lock"
- Improved grip on latch
- 1 piece strain relief, chuck for 7 to 14.5 mm cable O.D.
- Color coding possible
- Improved screw-type termination for highest pull-out force
- Integrated design guarantees "Made by NEUTRIK®"

NL4FX



NL4FRX




Design Criteria

This second generation of speakON connectors features higher current rating for the operation of high power speakers and amplifiers carrying more than 1'000 Watts. Only 3 parts make it fast and easy to assemble with a more reliable performance. Our unique design makes it possible to change easily and quickly from a straight connector to the right-angle version, even without disconnecting the cable.



- ① Easy and extremely precise locking system "Quick Lock"
- 2 Improved grip on latch
- ③ 1 piece strain relief, chuck for 7 to 14.5 mm cable O.D., with accessory NLRR 5-8 mm
- (4) Color coding possible
- (5) Integrated design guaranties "Made by NEUTRIK®"

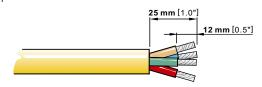


(4) (6)

- ① Progressive clamping as wire is pushed forward
- 2 Acts as screw locking device due to side forces
- 3 Large combi drive M4 screw
- ④ Wire size 1.5 4 mm² (AWG 12) for 6 mm² (AWG 10) remove screw & solder
- (5) Pull out force > 200 N @ 80 cNm
- 6 Gas tight connection

Assembly

Prepare cable as shown.



HINT:

For easy wiring especially of thick cables, first screw on the inner contacts 1+ and 2+ and afterwards the outer contacts 1- and 2-!

Use screwdriver Pozidriv #1 only.













Quick lock

speakON° FC Cable Connector Series



NL4FC

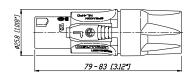
- 4 pole branded with unique hologram guarantees genuine and authentic Neutrik product
- Up to 30 A rms current rating
- Glass reinforced materials for housing and inserts
- Unique Neutrik chuck type strain relief
- Precise keyway for secure mating
- Accurate twist lock latching system
- 4 pole in new design with more ergonomic latch



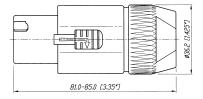
NL8FC



NL4FC



NL8FC







1/4" Jack adapter

Extention coupler

speakON® Adapter







NA4LJX

NL4MMX

NL4MMX:

Features permanent secure connection on a speakON cable connector using 2^{nd} lock.



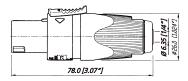
Secure Lock!

NL4MMX + NL4FX:

(locked on the cable)





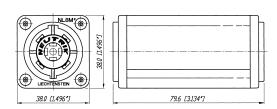


NL4MM





NL8MM



speakON



Reinforced locking area



Nickel housing



3/16" flat tabs



Vertical PCB mount



speakON° Chassis Connector











NL2MP

NL4MD-H-1

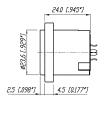
NL4MD-H-3

NL4MPR

NL8MPR

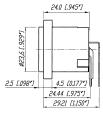
- Standard version up to 30 A rms, ultra high current version up to 50 A audio current
- Glass reinforced materials
- Precise keyway for secure mating
- Accurate twist lock latching system
- Metal front plate (8 pole) or metal insert in locking area (2 & 4 pole)
- Various mounting and wiring possibilities
- "Air tight design", optimized for speaker applications
- D or G panel cutouts to be easily mounted on audio industry standard panels
- 4 pole branded with unique hologram

NL4MD-V



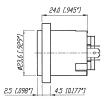


NL4MD-H



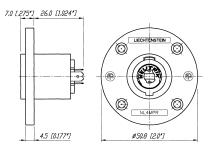


NL4MP

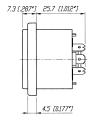


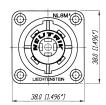


NL4MPR



NL8MPR











PCB solder pins



Locking key

speakON® Combo





NLJ2MD-V

- D-size flange
- Compatible PCB layout and panel mount to NL4MD-V-1 (NL4MD-H)
- Cost saving combines two connectors in one housing
- Mates with all 2, 4 pole speakON® and 1/4" Phone Plugs
- PA-wiring: 1+ is connected to TIP, 1- to the SLEEVE
- PCB layout of NLJ2MD-V is compatible with NL4MD-V and PCB layout of NLJ2MD-H is compatible with NL4MD-H



NLJ2MD-V











Latch lock



XL-solder contacts



Protected latch

speakON° STX Series Cable Connectors

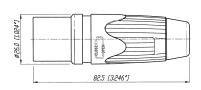


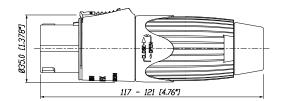
- Up to 50 A current rating
- Robust and durable all metal housing
- Sealing ring provides weatherproof IP 54 rating in mated condition on 4 pole version
- Reinforced metal quick lock system for ease and precise locking
- Extra large solder contacts for up to 6 mm² (AWG 10) wires
- Compatible with all available speakON products
 - 1 Easy and extremely precise locking system "quick look", reinforced with metal
 - ② Improved grip on latch
 - 3 1 piece strain relief, chuck for cables from 9 to 16 mm O.D.
 - 4 Extreme rugged "Touring Approved"

 - S Rubber sealing bootIntegrated Design garanties "Made by NEUTRIK®'
 - 7 X-large solder contacts for up to 6 mm² (AWG 10) wires



NLT4MX NLT8FX







Robust metal housing



XL-solder contacts



1/4" flat tabs



speakON° STX Series Chassis Connectors









NLT4FP-BAG

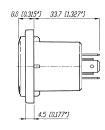
NLT4MD-V


NLT4MP-BAG

NLT8MP-BAG

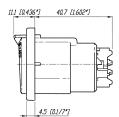
- Extremely robust metal housing designed for harsh and demanding environment
- Weatherproof design features sealing gaskets
- 4 type range also male cable connector and female receptacle on 4 pole version
- All-metal housing makes the STX Series rugged and durable
- Weatherproof built-in gasket meets IP 54 protection class (4 pole)
- Ideal product for touring applications and harsh environments
- Best electrical performance up to 50 A audio current
- Uses precise "Quick Lock" system
- Compatible with all currently available speakON products
- 4 pole version has UL recognized components, CSA listed

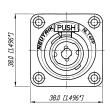
NLT4MP



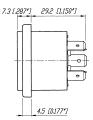


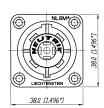
NLT4FP





NLT8MP





Specification		SPX Series Cable Con.	STX Series Cable Con.	speakON FC Cable Con	speakON Chassis + Combo	Adapter	STX Series Chassis
Electrical							
Number of contacts		2 + 4	4 + 8	4 + 8	2, 4, 8	2, 4, 8	4 + 8
Rated current per contact	40 A rms continuous	•	•	30 A	2, 4, 6 30 A**	2, 4, 6 15 A	•
CSA approved rating	25 A (4 pole) rms continuous	•	•	- -	10 A	-	
C3A approved rating	50 A audiosignal, duty cycle 50%		•	40 A	40 A	30 A	•
Combo	15 A rms continuous	-	-		• •	J0 A	
Rated insulation voltage	250 V ac	•	•	•	•	•	•
Contact resistance after lifetime	< 2 mΩ	•	•	≤ 3	≤3	≤3	•
nsulation resistance	> 1 GΩ	•		≥ 3	≥ 5	≥ 3	
			>100MΩ •				>100MΩ
Dielectric strength	4 kV peak	•		•	•	•	•
1/4" Jack	1.5 kV peak	-	-	-	-	•	-
Mechanical							
ocking System	Quick lock (latch)	•	•	•	•	•	•
ife time (mating cycles)	> 5'000	•	•	•	•	•	•
Cable O.D. range (mm)	2 pole	6 - 10	-	-	-	-	-
<u> </u>	4 pole	7 - 14.5	9 - 16	6 - 15	-	-	-
	8 pole	-	8 - 20	8 - 20	-	-	-
Wiring	screw type terminals	4 mm ² (AWG 12)	-	4 mm ² (AWG 12)	• (ST)	-	-
	soldering		6 mm ² (AWG 10)		•	_	•
	flat tabs for 3/16 "FASTON" (4.8 x 0.5 m	. ,	-		•	_	_
	flat tabs for 1/4" FASTON® (6.3 x 0.8 r		_	_	• (UC)	_	•
	PCB-version	-	_	_	• (00)	_	•
nsertion / withdrawal force	Combo Jack: $\leq 20 \text{ N} / > 10 \text{ N}$	-	-	-	•	-	
Cable retention force	≥ 220 N*	•	•	•	_	-	-
cable retention force	2 ZZU IV						
Material							
Housing	Polyamide PA 6 30% GR	-	-	•	•	•	-
	PBTP 20% GR	•	-	-	-	-	-
	Zinc diecast (ZnAI4Cu1)	-	•	-	-	-	•
nsert	Polyamide PA 6 30% GR	-	•	-	-	•	•
	PBTP 20% GR	•	-	•	-	_	-
Contacts	Brass (CuZn39Pb3)	•	•	•	_	_	_
contacts	Bronze (CuSn6)			-	•	•	_
	Spring copper	_	•	_	• (UC)	_	•
Contact plating	4 µm Ag	•	•	•	• (00)	•	•
Locking Element	Zinc diecast (ZnAl4Cu1)	•	•	•			• (FP)
3		•	•	•	-	-	
Chuck	Polyacetal (POM)	-			-	-	-
Bushing	Polyamide (PA 6 15% GR)	•	•	•	-	-	-
Environment							
	20 °C to . 00 °C	•		_		_	_
Temperature range	-30 °C to +80 °C	•	•	•	•	•	•
	IP 54 (mated condition)	-	•	-	-	-	•
Temperature range Protection class	IP 54 (mated condition) IP 50 (8 pole, mated cond.)	-	•	-	-	-	•
Temperature range Protection class Flammability	IP 54 (mated condition) IP 50 (8 pole, mated cond.) UL94HB	- -	•	- -	- - •	- - •	•
Temperature range Protection class Flammability Finger- Safety	IP 54 (mated condition) IP 50 (8 pole, mated cond.) UL94HB IP2X/IEC 61984	- - •	•	-	-	-	•
Temperature range Protection class Flammability	IP 54 (mated condition) IP 50 (8 pole, mated cond.) UL94HB	- -	•	- - •	- - •	- - •	•

Ordering Information

Ordering Information Cable Connectors

SPX Series NL2FX Cable connector with chuck and blue bushing, intermates with 4 pole chassis connector and 2 pole makes contact with +1/-1 NL4FX 4 pole Cable connector with chuck and black bushing NL4FX-2 4 pole Cable connector with chuck and red bushing NL4FX-4 4 pole Cable connector with chuck and yellow bushing NL4FX-5 Cable connector with chuck and green bushing 4 pole NL4FX-9 4 pole Cable connector with chuck and white bushing NL4FRX 4 pole Right-angle cable connector with chuck and black bushing

FC Series

NL4FC	4 pole	Cable connector with latch lock
NL8FC	8 pole	Cable connector with latch lock

Adapters

NA4LJX	4/2 pole	Adapter from speakON cable connector to 2 pole 1/4" Jack, wiring: +1 to TIP and -1 to SLEEVE
NL4MMX	4 pole	Lockable coupler to extend two 4 pole cables
NL8MM-BAG	8 pole	Coupler to extend two 8-pole cables, black-chrome metal housing, chuck and bushing

STX Series

NLT4FX	4 pole	Female cable connector, nickel metal housing, chuck and bushing
NLT4FX-BAG	4 pole	Female cable connector, black-chrome metal housing, chuck and bushing
NLT4MX	4 pole	Male cable connector, nickel metal housing, chuck and bushing
NLT4MX-BAG	4 pole	Male cable connector, black-chrome metal housing, chuck and bushing
NLT8FX	8 pole	Female cable connector, nickel metal housing, chuck and bushing
NLT8FX-BAG	8 pole	Female cable connector, black-chrome metal housing, chuck and bushing
NLT8MX-BAG	8 pole	Male cable connector, black-chrome metal housing, chuck and bushing

Accessories







NLRR



SPX Series

LCR-* Colored coding rings for the right-angle version of the SPX Series.

Available in blue (Standard), white, red, green and yellow.

LRX Right-angle speakON conversion kit for changing the straight connector into a right-angel version without

removing the cable from the insert.

NLRR Strain relief reduction ring for NL4FX for thin loudspeaker cables with an O.D. of 5 to 8 mm

FC Series

BSL-* Colored 2 component bushing for NL4FC

*: 0 - Black, 1- Brown, 2 - Red, 3 - Orange, 4 - Yellow, 5 - Green, 6 - Blue, 7 - Violet, 8 - Grey, 9 - White; Must be ordered in multiples of 100.

Ordering Information

Hole layout:

Ordering Information Chassis Connectors

Flange layout:

riange layout.						riole layout	
st	-size tandard		O-size mirrored hole	0	G-size flange with four	Thru	Self tapping Metal M: screw holes thread
A	ole	(B)	position		holes	D	(A-screw) (F)
	Pole	Flange size F	lange layout	Hole layout	Color	Wiring	Remarks
Traditionally	у						
NL2MP	2	D-size	А	D	black	3/16" flat tabs*	Does not intermate with 4-pole cable connector
NL2MD-H	2	D-size	Α	D	grey	horizontal PCB	Does not intermate with 4-pole cable connector
NL2MD-V	2	D-size	A	D	black	vertical PCB	Does not intermate with 4-pole cable connector
NL4MP	4	D-size	A	D	black	3/16" flat tabs*	Boes not intermate with a pole cable connector
NL4MP-1	4	D-size	A	E	grey	3/16" flat tabs*	
NL4MP-2	4	D-size	В	E	black	3/16" flat tabs*	
NL4MP-3	4	D-size	A	E	black	3/16" flat tabs*	
NL4MP-M3	4	D-size	A	F	black	3/16" flat tabs*	
NL4MD-H	4	D-size	A	E	grey	horizontal PCB	
NL4MD-H-1	4	D-size	A	D	black	horizontal PCB	
NL4MD-H-2	4	D-size	В	Е	black	horizontal PCB	
NL4MD-H-3	4	D-size	А	E	black	horizontal PCB	
NL4MD-V	4	D-size	А	D	black	vertical PCB	
NL4MD-V-1	4	D-size	А	E	grey	vertical PCB	
NL4MD-V-2	4	D-size	В	Е	black	vertical PCB	
NL4MD-V-S	4	D-size	А	E	black	vertical PCB	switched contacts
NL4MP-ST	4	D-size	А	D	black	screw terminal	
NL4MP-UC	4	D-size	Α	D	black	1/4" flat tabs*	Ultra high current, up to 40 A rms
NL4MPR	4	round G-size flan	ge C	D	black	3/16" flat tabs*	
NL8MD-V	8	square G-size flar	ige C	D	Ni	vertical PCB	
NL8MD-V-BAG	8	square G-size flar	ige C	D	black chrome	vertical PCB	
NL8MD-V-1	8	square G-size flar	ige C	E	Ni	vertical PCB	
NL8MPR	8	square G-size flar	ige C	D	Ni	3/16" flat tabs*	
NL8MPR-BAG	8	square G-size flan	ige C	D	black chrome	3/16" flat tabs*	
STX Series							
NLT4MP	4	square G-size flar	nge C	D	nickel	1/4" flat tabs*	
NLT4MP-BAG	4	square G-size flar		D	black chrome	1/4" flat tabs*	
NLT4MD-V	4	square G-size flar	ige C	E	nickel	vertical PCB	
NLT4MD-V-1	4	square G-size flar	ige C	D	nickel	vertical PCB	
NLT4FP	4	square G-size flar	ige C	D	nickel	solder contacts	
NLT4FP-BAG	4	square G-size flar		D	black chrome	solder contacts	
NLT4FD-V-BAG	4	square G-size flar	ige C	D	black chrome	vertical PCB	
NLT8MP	8	square G-size flar		D	nickel	1/4" flat tabs*	
NLT8MP-BAG	8	square G-size flar		D	black chrome	1/4" flat tabs*	
NLT8FP-BAG	8	square G-size flar	ige C	D	black chrome	solder contacts	



*: flat tabs to be used with FASTON® connectors or to solder the wire (FASTON® is a trademark of AMP Inc.)

Ordering Information

Ordering Information Chassis Connectors

	Pole	Flange size	Flange layout	Hole layout	Color	Wiring	Remarks
Combo Serie	es						
NLJ2MD-V	2	D-size	А	Е	green	vertical PCB	
NLJ2MD-V-1	2	D-size	А	E	grey	vertical PCB	
NLJ2MD-H	2	D-size	А	E	green	horizontal PCB	

Accessories

NZP1RU-12



A-Screw-1-8	Black self tapping PLASTITE $^{\circledR}$ screw 2.9 x 8 for rear panel mount
NLFASTON	FASTON $^{f B}$ receptacle for tabs with "positiv lock" for use with NL4MP, NL4MPR, NL8MPR, Pack of 100 pcs.
MFD	M3 mounting frame for D-size chassis
NDL	dummyPLUG for 2 & 4 Pole chassis connector
NZP1RU-8	Panel 1RU housing with 8 D-shape cutouts
NZP1RU-12	Panel 1RU housing with 12 D-shape cutouts
SCL	Plastic sealing cover to protect the connectors against dust and moisture
SCDR	Rear end protection cover for D-size chassis connectors
SCDP-*	D-Size sealing gaskets, color coding
SCDX	Hinged cover seals D-size chassis connectors, IP 42 rated
SCCD-W	Spring-loaded cover to seals for D-size chassis Connectors, IP 65 rated
SCNLT	Gasket for NLT4MP
	(To make a cabinet with an Amphenol FP cutout airtight, use the rubber sealing which covers the entire hole.)

(*: 0- black, 2- red, 4- yellow, 5- green, 6- blue, 9- white)

Wiring Suggestion

Positive signal on speaker pin "+" produces positive waveform from driver (moves cone outwards)

"+" = In phase (high) "-" = Ground (out of phase, low) Lower numbers for lower frequencies.

	AMPLIFIER	CABLE	SPEAKER
Stereo ("HiFi")	one NL4MP socket left channel pins 1+/1- right channel pins 2+/2-	NL4FC on amplifier end, four conductor cable splits into two pairs with NL4FX on each end	one NL4MP per speaker left speaker pins 1+/1- right speaker pins 2+/2-
POWER ("PA") Standard	three NL4MP sockets "A" socket: left channel pins 1+/1- "B" socket: right channel pins 1+/1-	a two-conductor cable for each channel with NL4FX on both ends	NL4MP pins 1+ to speaker coil "+" NL4MP pins 1- and 2+ to speaker coil "-"
Bridged mono	"M" socket: left channel pins 1+/1- right channel pins 2+/2-	a special two-conductor cable, on both ends wired to pin 1+/2+ of NL4FX	NL4MP pin 1+ to speaker coil "+" NL4MP pins 1- and 2+ to speaker coil "-"
Bi-Amp	one NL4MP socket low frequency pins 1+/1- high frequency pins 2+/2-	a four-conductor cable on both ends wired to pins 1+/1-, 2+/2- of NL4FX	one NL4MP socket low frequency pins 1+/1- high frequency pins 2+/2-
4 Way System	one NL8MPR socket low frequency pins 1+/1- low mid frequency pins 2+/2- high mid frequency pins 3+/3- high frequency pins 4+/4-	an eight-conductor cable wired on both ends to pins 1+/1-, 2+/2-, 3+/3-, 4+/4- of NL8FC	one NL8MPR socket low frequency pins 1+/1- low mid frequency pins 2+/2- high mid frequency pins 3+/3- high frequency pins 4+/4-

